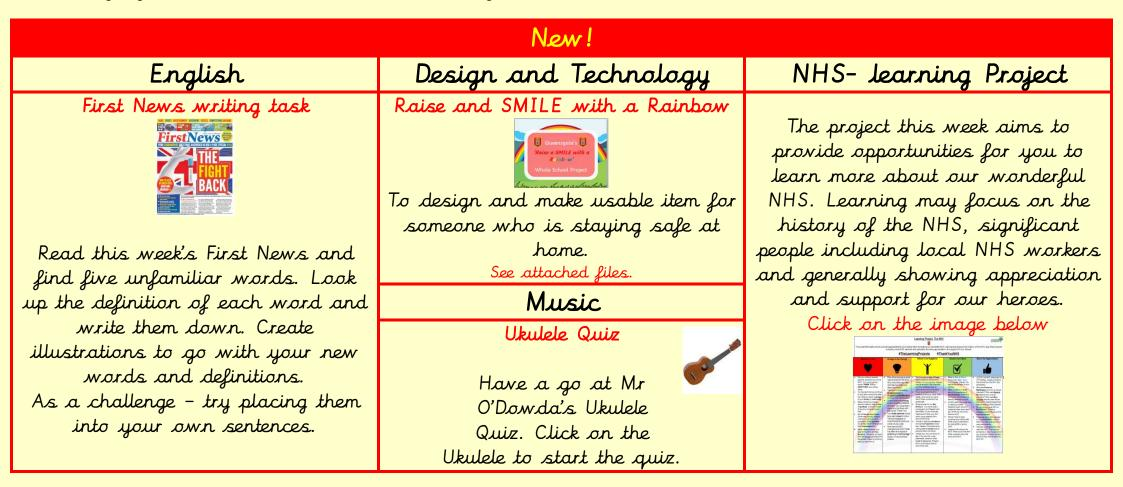
Year Four

Week beginning 11th May 2020

Hello Year 4! Hope you are all well and staying safe. Mrs Lee and Mrs Bowman think of you all the time and miss you lots



English tasks

Shout outs!

Spelling Sheed I Readtheory

Wow 205 books completed on EPIC. Shout outs to Adam, Ciaran and Liliana who have finished over 30 books each.

Amazing work Year 4, we are now in ^{2nd} place on Spelling shed. Shout out to Liliana who is in ^{3rd} place out of the whole school. Also to Lydia and Jack who are in the top 20. Keep it up guys!

READTHEORY Reading and Writing, Improved.

Access your Read theory account and carry out the reading tasks and comprehension questions.



As well as using Read theory continue to use EPIC kids which is an online site full of books. Click on this Epic picture and use our class code nr 2870 Next, click on your name and get reading. We have assigned some books to get you started.

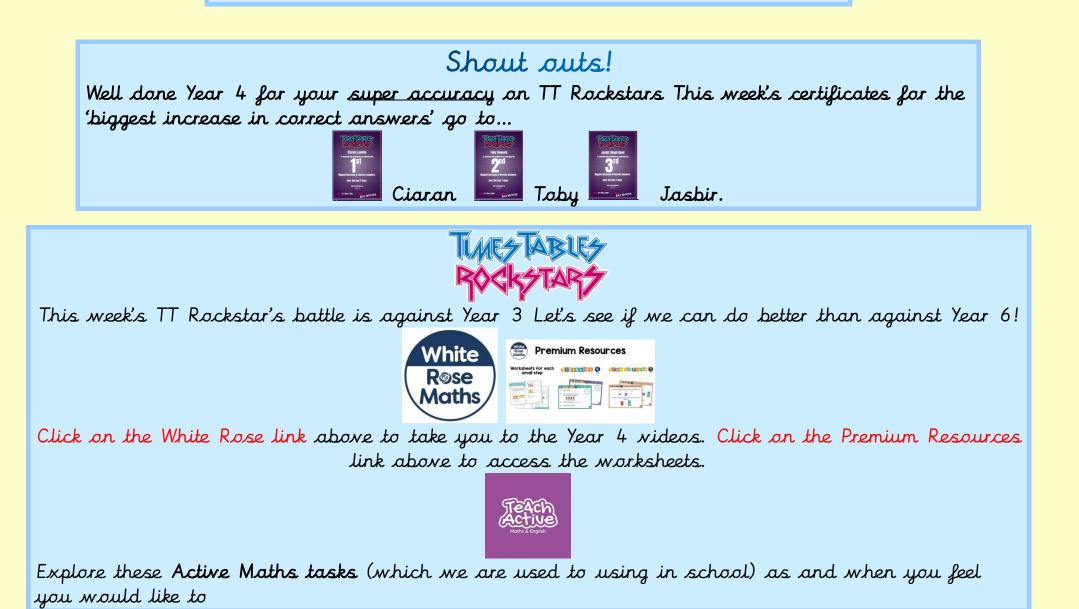
We will be able to see how you are doing as it will send us updates as to what and how much you have read. Happy reading!



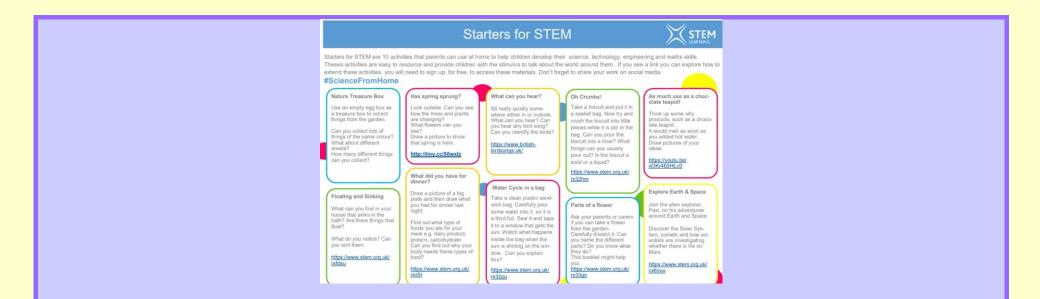
First News

Read this week's edition of First News. See the attached file.





Science tasks



Click on the image which will provide you with lots of ideas for Science at home. Don't forget you can send us some photos of you carrying out these fun learning tasks.

Topic tasks

Just like the DT project, this is all about rainbows. Click on the image and choose something you would like to do.

#TheLearningProjects #ThankYouNHS				
Red is for Love	Orange is for Energy	Yellow is for Happiness	Green is for Safety	Blue is for Appreciation?
•		Ť		1
Can you write an acrostic poemto say thank you to the NHS? You could use the words THANK YOU or GRATITUDE as a writing frame. It's important that we continue to look after one another after this. Write or record a pledge to your family or community. Make a thank you poster, record a video or write a letter of gratitude to the NHS staff. Share this online with adult help. Not all heroes wear capes. Some wear scrubs, blues or uniforms. Invent yourown superhero. What qualities would they have? What would their superpower be? Make a heart to show your love for the NHS and Key Workers. This could be made from sait dough, pebbles form the garden, bread or anything else you can think of.	 Plan a fundraising event to raise money for the NHS. Why not share your idea with teacher when you return to school? Take part in the weekly #ClapforourNHS #ClapforourNHS #ClapforourNers to show your appreciation. Use all that extra energy to do something different at home. You could make cakes and ice them with the words Thank You'. Your daily exercise could be a walk close to home. Take photographs of everything that made you smile on your walk. How has the NHS changed over time? What has been the impact of science and technology? Draw a 'Then and Now' picture. 	 Rsinbows are a sign of hope. Draw or paint a rainbow and display it in your window. Already have a rainbow? Get inventive and find a different way to produce this colourful symbol. If you could send the NHS workers anything to make them smile, what would you send them? Draw a picture of the perfect gift. Share a smile for our Key Workers. You could take a photograph and Tweeti (with adulthelp), or you could get creative and make your own smile using materials from around the home. The NHS staff show kindness and spread happiness every day. Create a Kindness Jar by writing acts of kindness and popping them into the jar. Create your very own story of joy in the role of a nurse, paramedic, doctor or other health professional. Present this in a mini story book or as a comic strip. 	 Make a Stay at Home, Protect the NHS, Save Lives poster. Display this next to the rainbow in your window. Make a video or a jingle about the importance of handwashing. Share this online with adult help as a friendly reminder to us all. All NHS staff play a vital role in keeping us safe. Research each role and create fact files about each job. Which job would you like and why? We can help to keep ourselves and others safe. Write a set of instructions for calling 999 or giving CPR. Imagine a life without the NHS. What would it be like? Write a speech about life without the NHS. 	 In 2018, the NHS celebrated its 70" birthday. Create a timeline that shows how the NHS was developed. Who was Florence Nightingale and why is she so important? Who was Aneutin Bevan and why is he so important? Who was Mary Seacole and why was she so important? Create biographies about these significant people. Do you know a local NHS or Key Worker? Create a biography or fact file about this important person. There are many NHS facilities in our communities. Identify them on a map and count how many are close by. Interview somebody who has used the NHS. This could be somebody in your household or you could call a family member. What do they want to thank our NHS for?

Foundation subject tasks

Computing Programming	Online Safety at Home Activity Packs
Year 4 Animation	THINK
Visit <u>ilearn2</u> and use the 'Pupil Activity Code' <mark>1177</mark> to access the video guides.	Learn how to stay safe online with Week 3's e-safety activity pack.
We have used this in class before, where you made your Water Cycle animations. Maybe this	Each pack contains two 15 minute activities.
time you could animate a Viking ship? Happy annimating!	There is a Parents and Carers help sheet to read first. See Attached files.

